


# **MATEnet Modular and Scalable Connectors**

Miniaturized Automotive Ethernet Connector System



## Miniaturized Automotive Ethernet Connector System

A growth in Advanced Driver Assistance Systems and infotainment technologies within vehicles is leading to an increased requirement for complex high-speed data networking architectures based on the IEEE Automotive Ethernet standard. This complexity is driving the need for economical cabling solutions for physical link technologies that can be seamlessly integrated into existing engine control unit (ECU)

Supports up to 1 Gbps (with potential for 4 Gbps with alternative technologies) interfaces.

MATEnet connector system is TE Connectivity's (TE) modular and scalable connector system, developed for the latest generation of vehicle architectures. Based on TE's proven NanoMQS terminals, MATEnet connector system offers true automotive robustness and is compatible with both unshielded Twisted Pair (UTP) and Shielded Twisted Pair (STP) variants. MATEnet connector system meets data transmission requirements according to 100BASE-T1 and 1000BASE-T1.

In addition, MATEnet connector system uses higher modulation data transmission technologies, enabling it to support data rates up to 4 Gbps.

#### **FEATURES/ADVANTAGES**

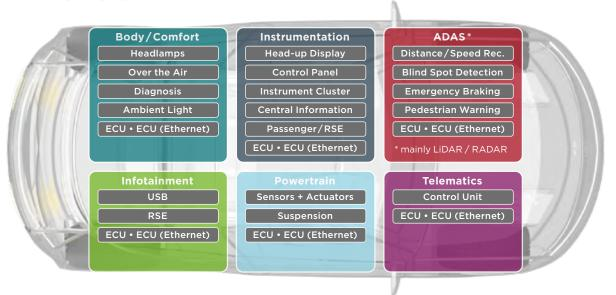
- Automotive grade robustness: Based on proven NanoMQS terminals system.
- Higher data-rate: Supports up to 1 Gbps (potential for 4 Gbps with alternative technologies).
- More flexibility: Available in Unshielded Twisted Pair (UTP) and Shielded Twisted Pair (STP).
- Modular and scalable solution: Integrates into existing automotive connectivity interfaces.
- Cost efficient: Design and process aligned for Automotive Ethernet.

#### **MARKET COMPATIBILITY**

- IEEE conformance: 100BASE-T1 (100Mbps - IEEE802.3bw) and 1000BASE-T1 (1 Gbps - IEEE802.3bp PoDL / Class 3-48 Volt)
- A2B
- HDBaseT

Single port MATEnet
PCB header (above),
compatible for both STP (left)
and UTP (right) connectors.

#### **EXAMPLE APPLICATIONS**



## **TECHNICAL DATA**

Mechanical Load		Limit Value
Mating Cycles		min. 20
	1-port Connector	max. 20 N
Mating Force	Sealed and Multi-port Connector (max. 6-port) Connector for STP > 4-port	max. 75 N max. 100 N
	Unmating Force	min. 5 N
Unmating Force	1-port Connector Multi-port Connector (max. 6-port)	max. 20 N max. 50 N
Retention Force	1 Locking Latch (1/2-port)	min. 80 N
Connector Lock	2 Locking Latches (3/6-port)	min. 100 N
Actuation Force	Actruation Force of housing latch/lock (per locking latch)	min. 3 N min. 15 N
Actuation Forces for Secondary Lock (per Bracket)	Open Close	< 50 N < 50 N
Keying Efficiency	1/2-port Connector 3/6-port Connector	min. 80 N min. 130 N
Polarizing Efficiency	1/2-port Connector 3/6-port Connector	min. 80 N min. 130 N
Cable Holding Force		min. 120 N
Contact Overlapping	Signal Contact Ground Contact (STP)	> 1.0 mm > 0.45 mm
Contact Retention Force	1. Locking 2. Locking	F Prim. > 25 N F Sek. > 50 N

## **MATERIAL CONNECTOR SYSTEM HEADERS**

	Description	Degree	Sealed / Unsealed	Part Number	Coding
100	1-Port	90°	Unsealed	2304372	А, В, С
	1-Port, Top Latch	90°	Unsealed	2349217	А, В
	1-Port	180°	Unsealed	2308956	А, В, С
	2-Port	180°	Unsealed	2415492	А, В, С
	1-Port	90°	Sealed	1802162	А, В, С
	1-Port	90°	Sealed	2415723	А, В, С
	1-Port, Low Profile	90°	Unsealed	2320201	А
	2-Port	90°	Unsealed	2305987	А, В, С
Description	3-Port	90°	Unsealed	2333982	A, B, C, J, Z
	2x2-Port	90°	Unsealed	2391079	А, В
	2x2-Port	180°	Unsealed	2415727	А, В, С
(Breedell	5-Port	90°	Unsealed	2305390	А, В, С
The state of the s	5-Port	180°	Unsealed	2315530	А
M.	2x3-Port	180°	Unsealed	2330116	A, B, C, J, Z
	2x3-Port	90°	Unsealed	2339800	A, B, C, J, Z
	2x3-Port	90°	Sealed	2351577	А, В, С
	Hybrid Connector, 2 Cavities	180°	Sealed	2376765	А
	Hybrid connector 1 Cavity	180°	Sealed	2387351	А

## **MATENET CONNECTOR SYSTEM HOUSINGS**

	Description	Degree	Sealed / Unsealed	Part Number	Coding
<b>P</b>	1-Port Inline Coupler, UTP	180°	Sealed	2354957	А
	1-Port Inline Coupler, STP	180°	Sealed	2403850	А
No. of the last	1-Port Inline Coupler	180°	Unsealed	2302461	A, B, C, Z
No.	1-Port Inline Coupler with clip slot	180°	Unsealed	2394145	A,B
The same of the sa	2-Port Inline Coupler with clip slot	180°	Unsealed	2390608	А,В
	1-Port Frame (UTP)	180°	Unsealed	2302454	A, B, C, J, Z
	1-Port Frame (STP)	180°	Unsealed	2302510	A, B, C, J, Z
	1-Port Frame (UTP), Top Latch	180°	Unsealed	2349433	A,B
	1-Port Frame (STP), Top Latch	180°	Unsealed	2349531	A,B
<i>5</i>	1-Port Frame (UTP)	180°	Sealed	1802105	A, B, C, J, Z
<b>5</b>	1-Port Frame (STP)	180°	Sealed	1802113	A, B, C, J, Z
	2-Port Frame (UTP)	180°	Unsealed	2305974	A, B, C, J, Z
	2-Port Frame (STP)	180°	Unsealed	2307961	A, B, C, J, Z
	3-Port Frame (UTP)	180°	Unsealed	2324309	A, B, C, J, Z
THE REAL PROPERTY.	3-Port Frame (STP)	180°	Unsealed	2324319	A, B, C, J, Z
	2x2-Port Frame (UTP)	180°	Unsealed	2370473	A, B, C, J, Z
	2×2-Port Frame (STP)	180°	Unsealed	2394102	A, B, C, J, Z

# Miniaturized Automotive Ethernet Connector System


# MATENET CONNECTOR SYSTEM HOUSINGS (continued)

	Description	Degree	Sealed / Unsealed	Part Number	Coding
analysis.	5-Port Frame (UTP)	180°	Unsealed	2302455	A, B, C, J, Z
The state of the s	5-Port Frame (STP)	180°	Unsealed	2302515	A, B, C, J, Z
The state of the s	6-Port Frame (UTP)	180°	Unsealed	2302456	A, B, C, J, Z
	2x3-Port Frame (UTP)	180°	Unsealed	2334013	A, B, C, J, Z
	2x3-Port Frame (STP)	180°	Unsealed	2333538	A, B, C, J, Z
	2x3-Port Frame (STP)	180°	Sealed	2351636	-
	Hybrid Connector 1 Cavity Housing	180°	Sealed	2387380	А
	Hybrid Connector 1 Cavity Housing, Side Latch	180°	Sealed	2397144	А
-	Hybrid Connector 1 Cavity Housing, Side Latch	90°	Sealed	2413280	А

## **MATENET CONNECTOR SYSTEM TERMINALS**

	Туре	Description	Degree	Sealed / Unsealed	Part Number
1	Kit for STP Plug	2 pos Insert Module, Female	180°	Unsealed	2302450
to the		Fixation Element (STP)	180°	Unsealed	2302452
and the same		NanoMQS Female Contact	180°	Unsealed	1703930
Ass.		Shield Barrel	180°	Unsealed	2141360
1		2 pos Insert Module, Female	180°	Unsealed	2302450
To the	Kit for UTP Plug	Fixation Element (UTP)	180°	Unsealed	2302452
and the same		NanoMQS Female Contact	180°	Unsealed	1703930
	Kit for STP Inline	NanoMQS Male Insert	180°	Unsealed	2302451
to the		Fixation Element (STP)	180°	Unsealed	2302452
A STATE OF THE STA		NanoMQS Male Contact	180°	Unsealed	2236905
Ass.		Shield Barrel	180°	Unsealed	2141360
	Kit for UTP Inline	NanoMQS Male Insert	180°	Unsealed	2302451
to the		Fixation Element (UTP)	180°	Unsealed	2302452
A STATE OF THE STA		NanoMQS Male Contact	180°	Unsealed	2236905

#### MATERIAL CONNECTOR SYSTEM CABLE ASSEMBLY (UTP/STP)




## **Possible Configurations:**

1 port Frame – 1 port Frame 1 port Frame – 1 port Inline Coupler Female Insert – Female Insert Female Insert – Male Insert

## **Available Cable Types:**

UTP 100 Mbps / UTP 1Gbps, and STP 1Gbps

1 port Frame - 2 port Frame



## **MATERIAL CONNECTOR SYSTEM APPLICATION TOOLING**

Part Numbers					
Component	Housing	Applicator			
x-2302452-1	2302450 (female)	2382219-2			
x-2302452-1	2302451 (male)	2382220-2			
x-2302452-2	2302450 (female)	2382221-2			
x-2302452-2	2302451 (male)	2382222-2			
x-2302452-3	2302450 (female)	2381607-2			
x-2302452-3	2302451 (male)	2381609-2			
1-1703930-x	2302450 (female)	2151332-2			
0-2236905-x	2302451 (male)	2266620-2			
2-1703930-x	2302450 (female)	2151523 or 2151524			
1-2236905-x	2302451 (male)	2266621-2			
0-2141360-1		2836365-2			







#### FOR FURTHER INFORMATION PLEASE CONTACT US:

#### **EUROPE**

Germany

Product Information Center:
Phone: +800 0440-5100
Fax: +49 6251-133-1988

 ${\bf Email:} \quad \underline{{\bf ConnectedSales@te.com}}$ 

#### **UNITED STATES**

United States - Harrisburg
Product Information Center:
Phone: +1 800 522-6752

Fax: +1 717-986-7575

Web: <u>TE.com/customerservice</u>

#### www.te.com

© 2023 TE Connectivity. All rights reserved.

MATEnet, NanoMQS TE, TE Connectivity, and TE connectivity (logo) are trademarks owned or licensed by the TE Connectivity Ltd. family of companies.

TE Connectivity's (TE's) only obligations are those stated in TE's General Terms and Conditions of Business (www.te.com/aboutus/tandc.asp). While TE has made every reasonable effort to ensure the accuracy of the information in this publication, TE does not guarantee that it is error-free, nor does TE make any other representation, warranty or guarantee that the information is accurate, correct, reliable or current. TE reserves the right to make any adjustments to the information contained herein at any time without notice. TE expressly disclaims all implied warranties regarding the information contained herein, including, but not limited to, any implied warranties of merchantability or fitness for a particular purpose. The specifications in this publication are for reference purposes only and are subject to change without notice. Consult TE for the latest dimensions and design specifications.

aut-dc-matenet-br-glob | Revision 02-2023

#### **TE Connectivity Germany GmbH**

Ampèrestrasse 12-14 64625 Bensheim / Germany